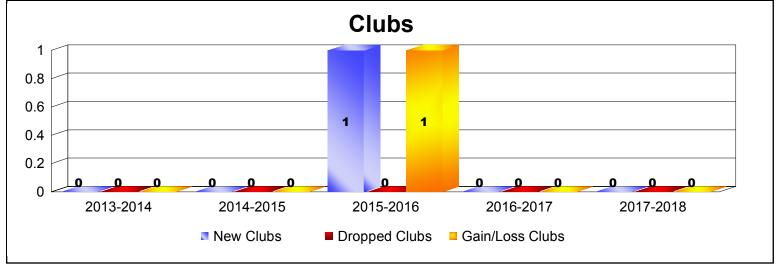
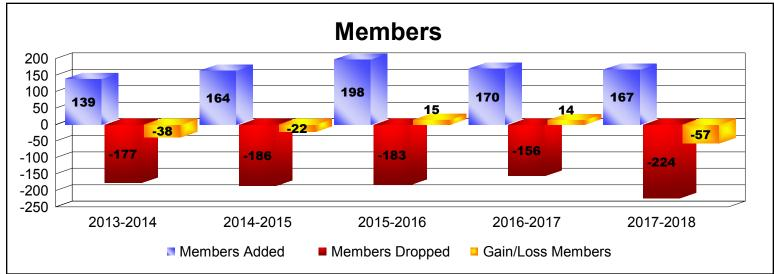
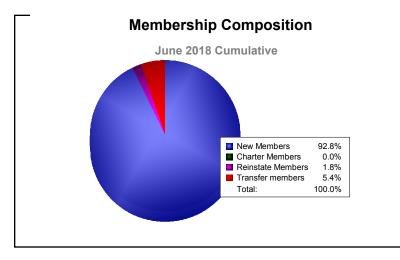
District 24 C

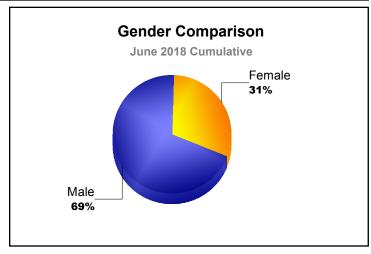
As of June 2018 Cumulative

Year	New Clubs	Dropped Clubs	Gain/ Loss Clubs	New Members	Charter Members	Reinstate Members	Transfer Members	Total Member Added	Total Members Dropped	Gain/ Loss Members
2013-2014	0	0	0	132	0	5	2	139	-177	-38
2014-2015	0	0	0	156	0	8	0	164	-186	-22
2015-2016	1	0	1	156	19	10	13	198	-183	15
2016-2017	0	0	0	144	1	10	15	170	-156	14
2017-2018	0	0	0	155	0	3	9	167	-224	-57
Average	0	0	0	149	4	7	8	168	-185	-18









MBR0065 Page 1 of 1 8/27/2018 9:26:18AM